

Analyte Methodwise Qualitative Result Report

Lab No.: 455

Cycle No: 220104

Lab Name: MEDICENTRE SONOGRAPHY & CLINICAL LAB, DUNGERPUR

Sample No: 1

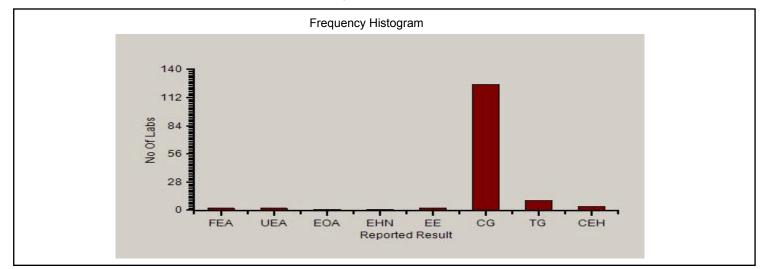
Clinical Path - Stool Routine Microscopy Image, Identify, -

	N
All Methods	147
(Your Method)	147
(Your Analyzer)	147

Your Result Cyst of Giardia

Result Expected CG

Note: # is an indication that this parameter has not been evaluated







Analyte Methodwise Qualitative Result Report

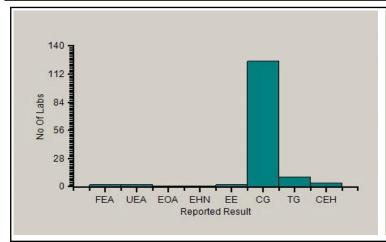
Lab No.: 455

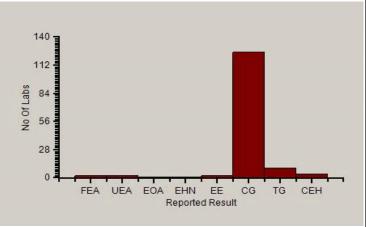
Cycle No: 220104

Lab Name: MEDICENTRE SONOGRAPHY & CLINICAL LAB, DUNGERPUR

Sample No: 1

Report Date: 23/05/2022 Sample Date: 26-04-2022





Reported Results Legends :-

FEA : Fertilized egg of Ascaris **UEA** : Unfertilized Egg of Ascaris **EOA** Egg of Ankylostoma **EOT** Egg of Trichuris **EOC** Egg of Clonorchis : Egg of Metagonimus **EOM EHN** Egg of H. nana ET : Egg of Taenia EE Egg of Enterobius CG Cyst of Giardia TG Trophozoite of Giardia CEH Cyst of E. histolytica TEH Trophozoite of E. histolytica

Comments:

Interpretation when an analyte is reported for multiple samples in a Round:

- a) Reported on 2 samples:
 - Two out of two pass
- Acceptable performance
- One out of two pass
- Review for random error & take action if appropriate
 Unacceptable performance, Review for systematic error
- Both failed
- b) Reported on 2 samples:
 - All pass
- Acceptable performance
- Two out of three passOne out of three pass
- Review for random error & take action if appropriate
- All failed
- Unacceptable performance, Review for systematic error
- All failed
- Unacceptable performance, Review for systematic error



Dr Puneet Kumar Nigam

PT coordinator & Technical Manager, MHL EQAS

Unit No. 409-416. Commercial Building - 1A,

Kohinoor Mall, Kirol Road, Kurla (W),

Mumbai - 400070





Analyte Methodwise Qualitative Result Report

Lab No.: 455

Cycle No: 220104

Lab Name: MEDICENTRE SONOGRAPHY & CLINICAL LAB, DUNGERPUR

Sample No: 1

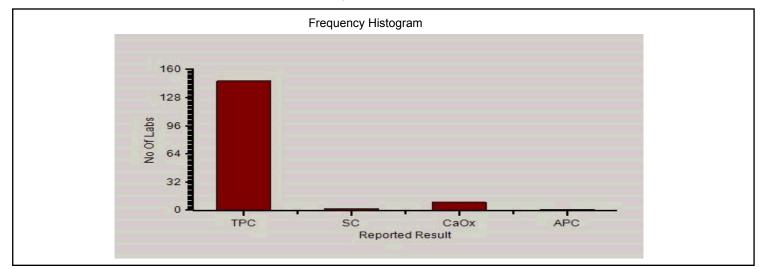
Clinical Path - Urine Sediment Analysis Image, Crystal, -

	N
All Methods	159
(Your Method)	159
(Your Analyzer)	159

Your Result Triple phosphate crystal

Result Expected TPC

Note: # is an indication that this parameter has not been evaluated







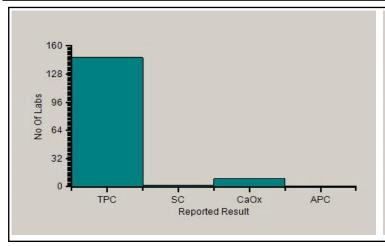
Analyte Methodwise Qualitative Result Report

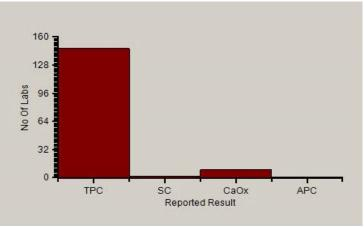
Lab No.: 455

Cycle No: 220104

Lab Name: MEDICENTRE SONOGRAPHY & CLINICAL LAB, DUNGERPUR

Sample No: 1





Reported Results Legends :-

TPC : Triple phosphate crystal

UAC : Uric acid crystal
CC : Cystine crystal
SC : Sulfonamide crystal

UC : Urate crystal

CaOx : Calcium oxalate crystal

BC : Bilirubin crystals
CHC : Cholesterol crystals
ABC : Ammonium Biurate crystal

NCS : No crystal seen

APC : Ammonium phosphate crystal
APC : Amorphous Phosphate Crystal

Comments:

Interpretation when an analyte is reported for multiple samples in a Round:

a) Reported on 2 samples:

Two out of two pass

- Acceptable performance

One out of two passBoth failed

Review for random error & take action if appropriate
Unacceptable performance, Review for systematic error

b) Reported on 2 samples:

· All pass

- Acceptable performance

• Two out of three pass

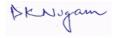
- Review for random error & take action if appropriate

• One out of three pass

- Unacceptable performance, Review for systematic error

All failed

- Unacceptable performance, Review for systematic error



Dr Puneet Kumar Nigam

PT coordinator & Technical Manager, MHL EQAS

Unit No. 409-416. Commercial Building - 1A,

Kohinoor Mall, Kirol Road, Kurla (W),

Mumbai - 400070

